LABORATORY OF DATA SCIENCE

Python recap

Data Science & Business Informatics Degree

Python

Python is a

- 🗴 High-level
- Interpreted (Interpreters for many OS)
- Dynamically Typed
 - Verification of the type safety of a program at runtime
- Object oriented
- Cross-Platform
- Multi-purpose (WEB, GUI, Scripting)

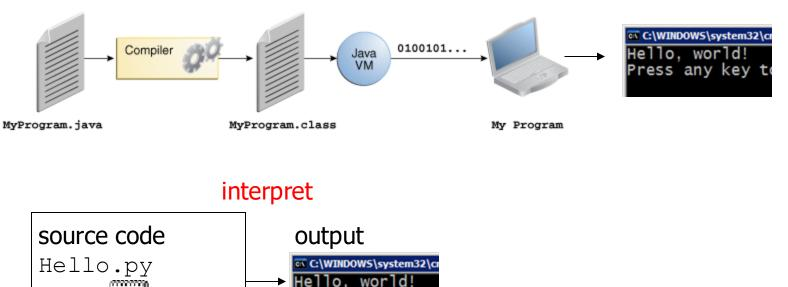
computer programming language

https://www.python.org/



Compiling and interpreting

- 3
- Many languages require you to *compile* (translate) your program into a form that the machine understands.




Press any key t

Python is instead directly *interpreted* into machine instructions.

Hello.py

Python language: books



Python Data Structures and Algorithms

Implement Classic Data Structures and Algorithms Using Python

 Packty

Hands-On Data Science and Python Machine Learning

The Coder's Apprentice Learning Programming with Python 3

Pieter Spronck

Packt>


http://www.spronck.net/pythonbook/

Lab of Data Science



Anaconda - www.anaconda.com


- Manage your DS packages
 dependencies, and environments
- Develop DS projects using Jupyter, JupyterLab, Spyder...



- Automatically manages all packages, including cross-language dependencies
- Works across all platforms: Linux, macOS, Windows

Anaconda Navigator

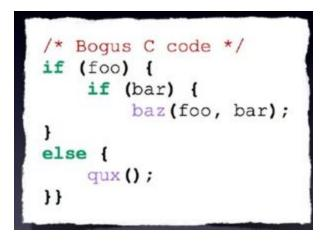
- 6
- Desktop Portal to Data Science
- Install and launch applications and editors including Jupyter, RStudio, Visual Studio Code, Spyder...
- Manage your local environments and data science projects from a graphical interface

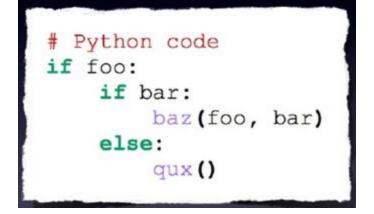




Lab of Data Science

Indentation





Numbers

```
# Integers Numbers
year = 2010
year = int("2010")
# Floating Point Numbers
pi = 3.14159265
pi = float("3.14159265")
# Fixed Point Numbers
from decimal import Decimal
```

```
price = Decimal("0.02")
```

Arithmetic

a = 10	# 10
a += 1	# 11
a -= 1	# 10
b = a + 1	# 11
c = a - 1	# 9
d = a * 2	# 20
e = a / 2	# 5
f = a % 3	# 1
g = a ** ;	# 100

Lab of Data Science



```
#This is a string
name = 'Anna Monreale (that\'s not me)'
```

```
#This is also a string
city = "Pisa"
```

```
#This is a multi-line string
office = """My office is at the department
of Computer Science, University of Pisa"""
```

```
#This is also a multi-line string
other = '''My office hours is on Tuesday in the
afternoon, however, it is always better to take
an appointment'''
```

String manipulation

```
animals = "Cats, " + "Dogs, "
animals += "Rabbits"
# Cats, Dogs, Rabbits
```

```
fruits = ', '.join(['Apples', 'Bananas', 'Oranges'])
# Apples, Bananas, Oranges
```

```
end_of_the_world = "%s %d %d" % ('Dec', 21, 2012)
# Dec 21 2012
```

#This is also a multi-line string
other = f"On {end_of_the_world} I ate {fruits}"
On Dec 21 2012 I ate some apples, bananas, oranges

Lists

```
# Lists can be heterogeneous
favorites = []
# Appending
favorites.append(42)
 Extending
#
favorites.extend(["Python", True])
# Equivalent to
favorites = [42, "Python", True]
```

Lists

```
numbers = [1, 2, 3, 4, 5]
len (numbers)
# 5
numbers[0]
# 1
numbers[0:2]
# [1, 2]
numbers[2:]
# [3, 4, 5]
```

Lab of Data Science

Dictionary

```
person = \{\}
# Set by key / Get by key
person['name'] = 'Nowell Strite'
# Update
person.update({
    'favorites': [42, 'food'],
    'gender': 'male',
    })
# Any immutable object can be a dictionary key
person[42] = 'favorite number'
person[(44.47, -73.21)] = 'coordinates'
```

Dictionary

```
person = { 'name': 'Nowell', 'gender': 'Male' }
person['name']
person.get('name', 'Anonymous')
# 'Nowell Strite'
person.keys()
# ['name', 'gender']
person.values()
# ['Nowell', 'Male']
person.items()
# [['name', 'Nowell'], ['gender', 'Male']]
```

Set

```
set a = \{1, 2, 3, 4\}
set b = \{3, 4, 5\}
set a.union(set b) # set a | set b
\# \{1, 2, 3, 4, 5\}
set a.intersection(set_b) # set_a & set_b
\# \{2, 4\}
set a.difference(set b) # set a - set b
\# \{1, 2\}
set a.pop()
# 1
set a
# {2, 3, 4}
```

Additional built-in Functions

```
a = \{4, 3, 2, 1, 0\}
sorted(a)
# [0, 1, 2, 3, 4]
min(a) # max
# 0
len(a)
# 5
sum(a)
# 10
# And more...
```

If-then-else

20

```
grade = 82
if grade >= 90:
    if grade == 100:
        print 'A+'
    else:
        print "A"
elif grade >= 80:
    print "B"
elif grade >= 70:
    print "C"
else:
    print "F"
# B
```

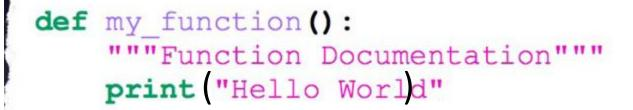
Lab of Data Science

For Loop

```
for x in range(10): #0-9
    print(x)
 fruits = ['Apple', 'Orange']
 for fruit in fruits:
    print fruit
states = {
    'VT': 'Vermont',
    'ME': 'Maine',
for key, value in states.items():
    print '%s: %s' % (key, value)
```

Function Definition

22



```
# Positional
def add(x, y):
    return x + y
# Keyword
def shout(phrase='Yipee!'):
    print(phrase
# Positional + Keyword
def echo(text, prefix=''):
    print(%s%s' % (prefix, text))
```

Lab of Data Science

Exercise: maximal subsequence

23

Given an array of integers, e.g.

a = [-2, 1, -3, 4, -1, 2, 1, -5, 4]

And a function S to compute the sum from h to k,

 $S(a, h, k) = \sum_{i=h}^{k} a[i]$

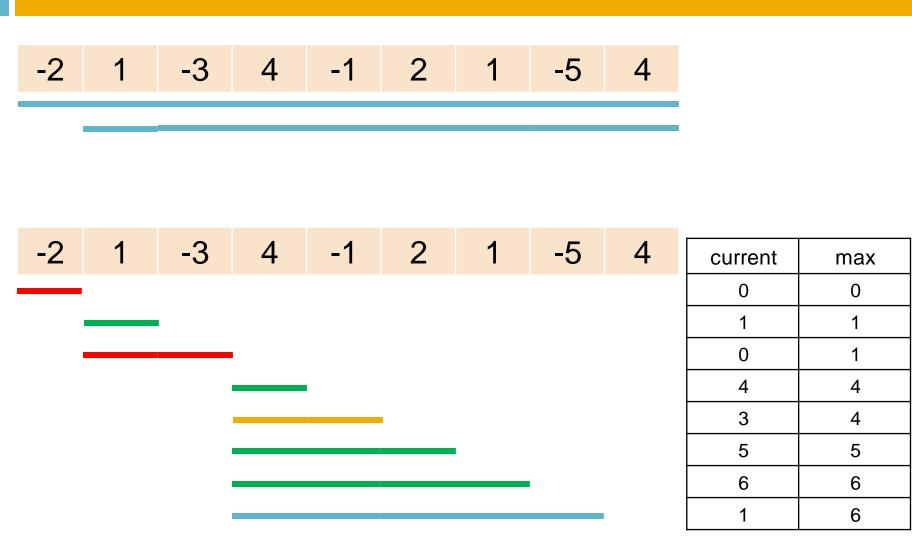
Find the values of h and k such that S maximizes (S(3, 6) = 6)

Variant:

- Use a = generate_large_array() (import the function from the provided supplementary_code.py) and make the code run in less then 1s

Exercise: maximal subsequence

24



Lab of Data Science

For more info google Segment Tree

Exercise: lists and dictionaries

- 25
- □ Given the list: I = [12, 3, -4, 6, -5, 9]
- Given the dictionary:
 - d = {'apple': 3, 'orange': 4, 'tomato': -5, 'meat': 6, 'potato': 15, 'strawberry': 9}
- If a value in the dictionary is found in the list, add the corresponding key to a string named 'to_buy' and print it at the end.
- If a value in the dictionary is not found in the list, chose a random value from the list, that is not present in the dictionary, and assign it to the corresponding key. Print the updated dictionary at the end.

Exercise: lists

- Given 2 lists:
- a = [12, 3, 4, 6, 5, 9]
- b = [10, 3, 2, 6, 3, 7]

Compute the Pearson's correlation.

Exercise: lists (hint)

- Given 2 lists:
- a = [12, 3, 4, 6, 5, 9]
- b = [10, 3, 2, 6, 3, 7]

Compute the Pearson's correlation.

$$\rho_{X,Y} = \frac{cov(X,Y)}{\sigma_X \sigma_Y}$$
Where σ is the *std deviation*

Exercise: for loops

- Import and run generate_order and get_menu from sushi_rest.py
 - □ Generate_order return the list of all the plates in a order
 - Get_menu return a dictionaty with <plate_name, price>
- Answer the following questions:
 - How many plates are in the order?
 - How many unique plates are in the order?
 - □ For each plate in the menu, find if it is in the order
 - Create a dictionary that counts how often each plate from the menu appears in the order.
 - Add to the previous dictionary all menu plates, even if they don't appear in the order.

Exercise: for loops (with constraints)

- Import and run generate_order and get_menu from sushi_rest.py
 - Generate_order return the list of all the plates in a order
 - Get_menu return a dictionaty with <plate_name, price>
- Answer the following questions:
 - How many plates are in the order? Max 1 instruction
 - How many unique plates are in the order Max 2 instruction
 - For each plate in the menu, find if it is in the order

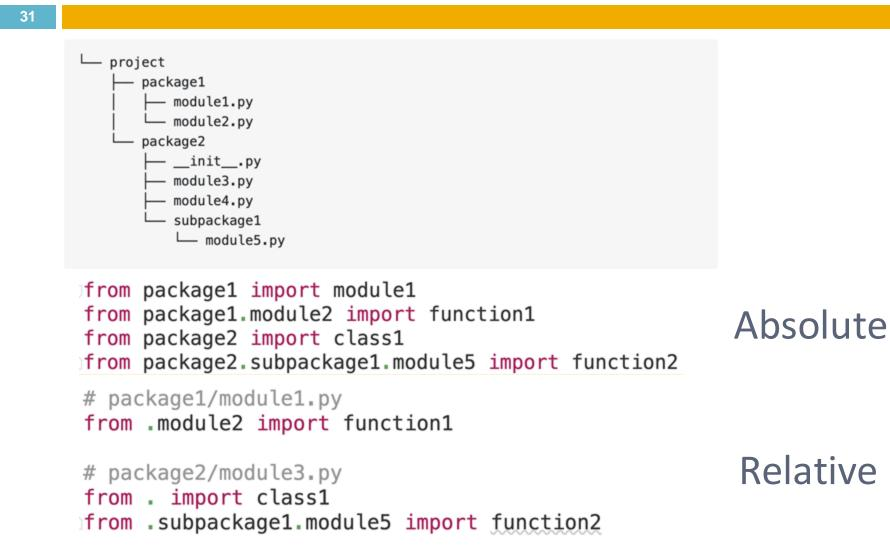
Less then len(menu)*len(order) iterations

- Create a dictionary that counts how often each plate from the menu appears in the len(order) iterations
- Add to the previous dictionary all menu plates, even if they don't appear in the order.
 Use the for loop to add elements to the dictionary ONLY. Max 1 for loop

Import packages



Kinds of Imports



Lab of Data Science

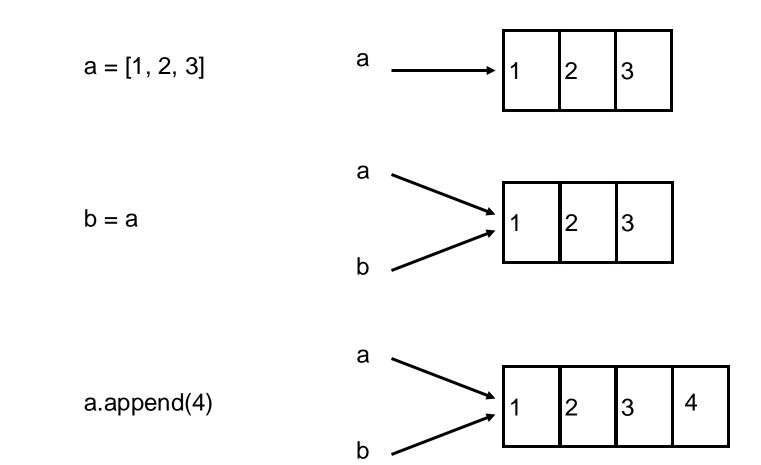
Error Handling

```
import datetime
import random
day = random.choice(['Eleventh', 11])
try:
    date = 'September ' + day
except TypeError:
    date = datetime.date(2010, 9, day)
else:
    date += ' 2010'
finally:
    print date
```

Reference Semantics

- Assignment manipulates references
 - x = y does not make a copy of y
 - x = y makes x reference the object y references
- Very useful; but beware!
- Example:
 - >>> a = [1, 2, 3]
 - >>> b = a
 - >>> a.append(4)
 - >>> print b
 - [1, 2, 3, 4]

Changing a Shared List



Changing an Integer

