# DATA MINING 2 Ensemble Methods

Riccardo Guidotti

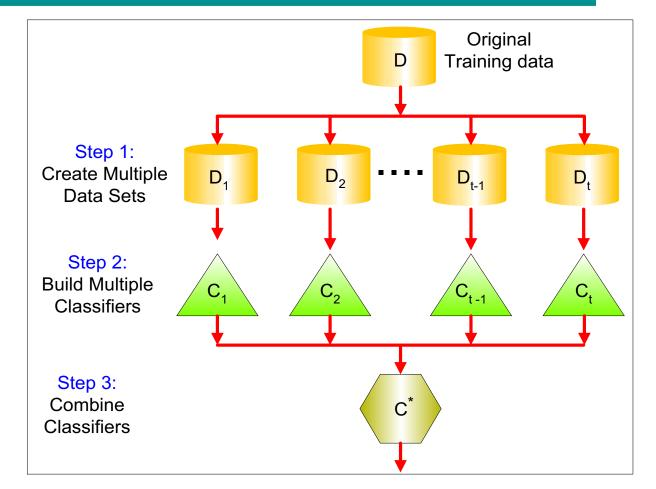
a.a. 2022/2023

Slides edited from Tan, Steinbach, Kumar, Introduction to Data Mining



### **Ensemble Methods**

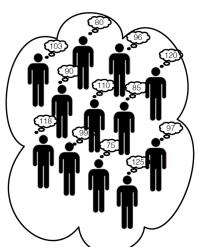
- Improves the accuracy by aggregating the predictions of multiple classifiers.
- Construct a set of **base classifiers** from the training data.
- Predict class label of test records by combining the predictions made by multiple classifiers.




# The Wisdom of the Crowds

## The Wisdom of the Crowds

- The **collective knowledge** of a diverse and independent body of people typically **exceeds** the knowledge of any **single individual** and can be harnessed by voting.
- How much does the cow weigh?
- Crowd's prediction is the average of all predictions.
- This crowd predicts 99.8333 Kg
- The cow weighs 99.657 Kg.



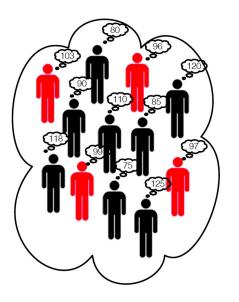


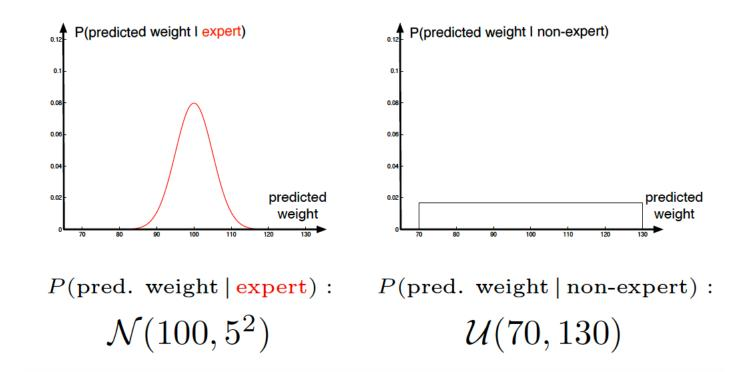
#### Has crowd made a good estimate?

If composition of crowd:

- 30% experts.
- 70% non-experts.

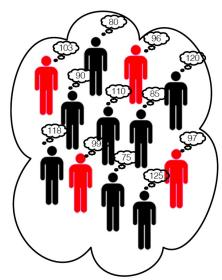
#### and their level of expertise:

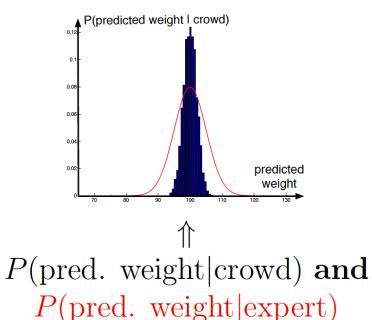




### Has crowd made a good estimate?

- If the crowd contains 50 independent people:
- On average this crowd will make better estimates than the experts.
- Thus the crowd is wiser than each of the experts!





### Why didn't I just asked a bunch of experts?

- Large enough crowd → high probability a sufficient number of experts will be in crowd (for any question).
- Random selection  $\rightarrow$  don't make a biased choice in experts.
- For some questions it may be hard to identify a diverse set of experts.

#### What makes a crowd wise?

- According to James Surowiecki there are four elements required to form a wise crowd
- **Diversity of opinion**. People in crowd should have a range of experiences, education and opinions (this encourages independent predictions).
- **Independence**. Prediction by person in crowd is not influenced by other people in the crowd.
- **Decentralization**. People have specializations and local knowledge.
- **Aggregation**. There is a mechanism for aggregating all predictions into one single prediction.

# **Back to Machine Learning**

It will exploit *Wisdom of crowd* ideas for specific tasks

• By combining classifier predictions and aims to combine independent and diverse classifiers.

But it will use labelled training data

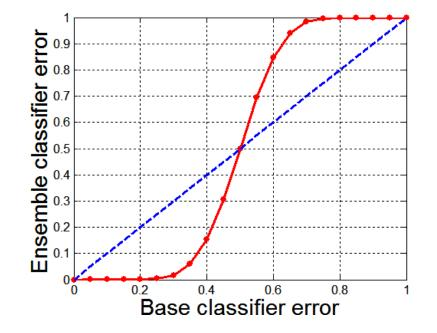
- to identify the **expert** classifiers in the pool;
- to identify **complementary** classifiers;
- to indicate how to the best **combine** them.

#### Why Ensemble Methods work?

Suppose there are 25 base classifiers

- Each classifier has error rate,  $\varepsilon = 0.35$
- Assume errors made by classifiers are uncorrelated
- Probability that the ensemble classifier makes a wrong prediction:

$$P(X \ge 13) = \sum_{i=13}^{25} \binom{25}{i} \varepsilon^{i} (1-\varepsilon)^{25-i} = 0.06$$



## Types of Ensemble Methods

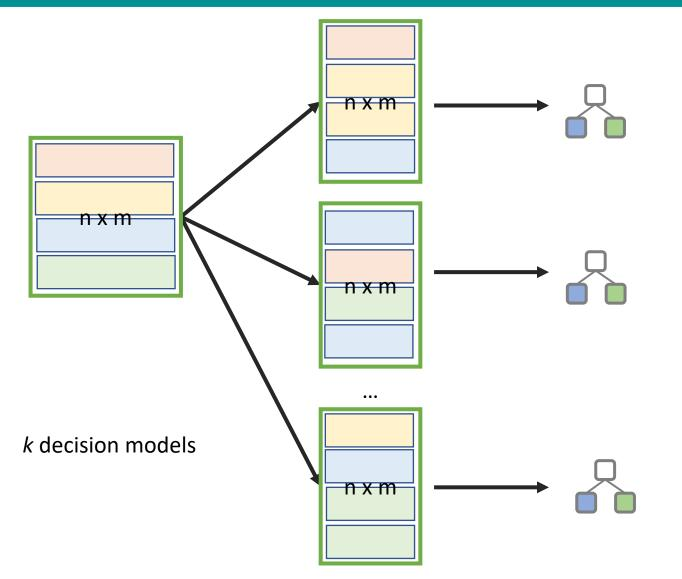
- Manipulate data distribution
  - Example: bagging, boosting
- Manipulate input features
  - Example: random forests
- Manipulate class labels
  - Example: error-correcting output coding

# Bagging

#### Bootstrap

- It is a re-sampling statistical technique with re-entry to approximate the sample distribution of a statistic.
- We consider a dataset with *n* records  $X = \{x_1, ..., x_n\}$ .
- From X we sample m datasets of constant size n, say  $\{X_1^*, ..., X_m^*\}$ .
- In each bootstrap extraction X<sup>\*</sup><sub>i</sub>, each record in the original dataset has 1/n probability of being extracted and can be extracted more than once or zero.

#### Bagging (a.k.a. Bootstrap AGGregatING)



## Bagging

#### Sampling with replacement

Original Data	1	2	3	4	5	6	7	8	9	10
Bagging (Round 1)	7	8	10	8	2	5	10	10	5	9
Bagging (Round 2)	1	4	9	1	2	3	2	7	3	2
Bagging (Round 3)	1	8	5	10	5	5	9	6	3	7

- Build classifier on each bootstrap sample
- Each sample has probability (1 1/n)n of being selected

#### Algorithm 5.6 Bagging Algorithm

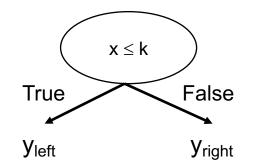
- 1: Let k be the number of bootstrap samples.
- 2: for i = 1 to k do
- 3: Create a bootstrap sample of size  $n, D_i$ .
- 4: Train a base classifier  $C_i$  on the bootstrap sample  $D_i$ .
- 5: end for
- 6:  $C^*(x) = \arg \max_y \sum_i \delta(C_i(x) = y), \quad \{\delta(\cdot) = 1 \text{ if its argument is true, and } 0 \text{ otherwise.}\}$

• Consider 1-dimensional data set:

**Original Data:** 

x	0.1	0.2	0.3	0.4	0.5	0.6	0.7	0.8	0.9	1
У	1	1	1	-1	-1	-1	-1	1	1	1

- Classifier is a decision stump
  - Decision rule:  $x \le k$  versus x > k
  - Split point k is chosen based on entropy



00	0										
X	0.1	0.2	0.2	0.3	0.4	0.4	0.5	0.6	0.9	0.9	x <=
У	1	1	1	1	-1	-1	-1	-1	1	1	x >

x <= 0.35 → y = 1 x > 0.35 → y = -1

Baggir	ng Rour	nd 1:											
X	0.1	0.2	0.2	0.3	0.4	0.4	0.5	0.6	0.9	0.9	x <= 0.35 → y = 1		
У	1	1	1	1	-1	-1	-1	-1	1	1	x > 0.35 → y = -1		
Baggir	ng Rour	nd 2:											
X	0.1	0.2	0.3	0.4	0.5	0.5	0.9	1	1	1	x <= 0.7 → y = 1		
У	1	1	1	-1	-1	-1	1	1	1	1	x > 0.7 → y = 1		
Baggir	Bagging Round 3:												
X	0.1	0.2	0.3	0.4	0.4	0.5	0.7	0.7	0.8	0.9	$x \le 0.35 \rightarrow y = 1$		
У	1	1	1	-1	-1	-1	-1	-1	1	1	x > 0.35 → y = -1		
Baggir	ng Rour	nd 4:											
X	0.1	0.1	0.2	0.4	0.4	0.5	0.5	0.7	0.8	0.9	x <= 0.3 → y = 1		
У	1	1	1	-1	-1	-1	-1	-1	1	1	x > 0.3 ➔ y = -1		
Baggir	Bagging Round 5:												
X	0.1	0.1	0.2	0.5	0.6	0.6	0.6	1	1	1	$x \le 0.35 \rightarrow y = 1$		
У	1	1	1	-1	-1	-1	-1	1	1	1	x > 0.35 → y = -1		

Baggin	ng Roun	id 6:									
X	0.2	0.4	0.5	0.6	0.7	0.7	0.7	0.8	0.9	1	x <= 0.75 → y = -1
У	1	-1	-1	-1	-1	-1	-1	1	1	1	x > 0.75 → y = 1
	6										
	ng Roun										
X	0.1	0.4	0.4	0.6	0.7	0.8	0.9	0.9	0.9	1	x <= 0.75 → y = -1
У	1	-1	-1	-1	-1	1	1	1	1	1	x > 0.75 → y = 1
	_										
Baggin	ng Roun										_
X	0.1	0.2	0.5	0.5	0.5	0.7	0.7	0.8	0.9	1	x <= 0.75 → y = -1
У	1	1	-1	-1	-1	-1	-1	1	1	1	x > 0.75 → y = 1
Baggin	ng Roun	id 9:									
X	0.1	0.3	0.4	0.4	0.6	0.7	0.7	0.8	1	1	x <= 0.75 → y = -1
У	1	1	-1	-1	-1	-1	-1	1	1	1	x > 0.75 → y = 1
Baggin	ng Roun	id 10:									
X	0.1	0.1	0.1	0.1	0.3	0.3	0.8	0.8	0.9	0.9	x <= 0.05 → y = 1
У	1	1	1	1	1	1	1	1	1	1	x > 0.05 → y = 1

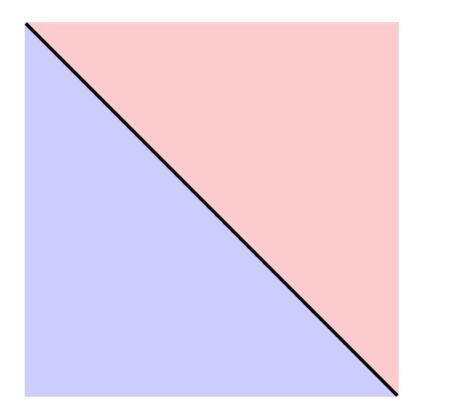
• Summary of Training sets:

Round	Split Point	Left Class	<b>Right Class</b>
1	0.35	1	-1
2	0.7	1	1
3	0.35	1	-1
4	0.3	1	-1
5	0.35	1	-1
6	0.75	-1	1
7	0.75	-1	1
8	0.75	-1	1
9	0.75	-1	1
10	0.05	1	1

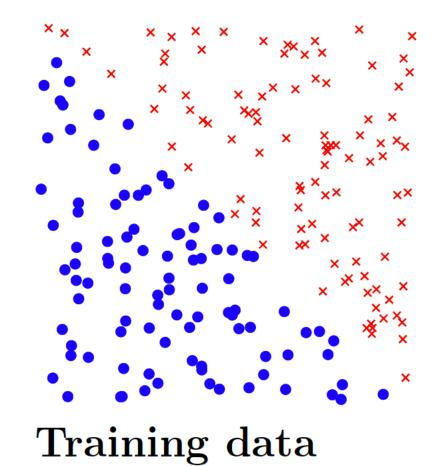
- Assume test set is the same as the original data
- Use majority vote to determine class of ensemble classifier

Round	x=0.1	x=0.2	x=0.3	x=0.4	x=0.5	x=0.6	x=0.7	x=0.8	x=0.9	x=1.0
1	1	1	1	-1	-1	-1	-1	-1	-1	-1
2	1	1	1	1	1	1	1	1	1	1
3	1	1	1	-1	-1	-1	-1	-1	-1	-1
4	1	1	1	-1	-1	-1	-1	-1	-1	-1
5	1	1	1	-1	-1	-1	-1	-1	-1	-1
6	-1	-1	-1	-1	-1	-1	-1	1	1	1
7	-1	-1	-1	-1	-1	-1	-1	1	1	1
8	-1	-1	-1	-1	-1	-1	-1	1	1	1
9	-1	-1	-1	-1	-1	-1	-1	1	1	1
10	1	1	1	1	1	1	1	1	1	1
Sum	2	2	2	-6	-6	-6	-6	2	2	2
Sign	1	1	1	-1	-1	-1	-1	1	1	1

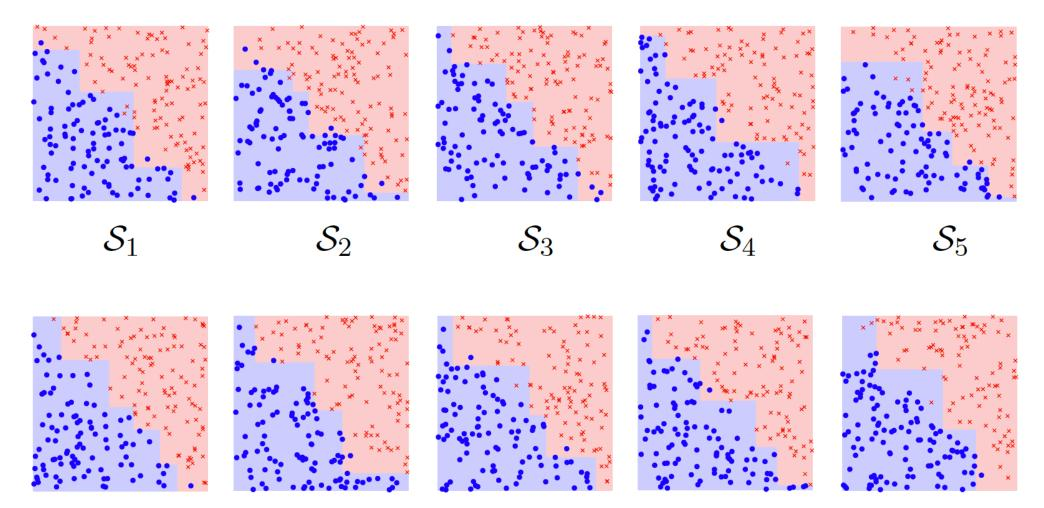
#### **Bagging Visual Example**



True decision boundary



## **Bagging Visual Example**



 $\mathcal{S}_6$ 

 $\mathcal{S}_7$ 

 $\mathcal{S}_8$ 

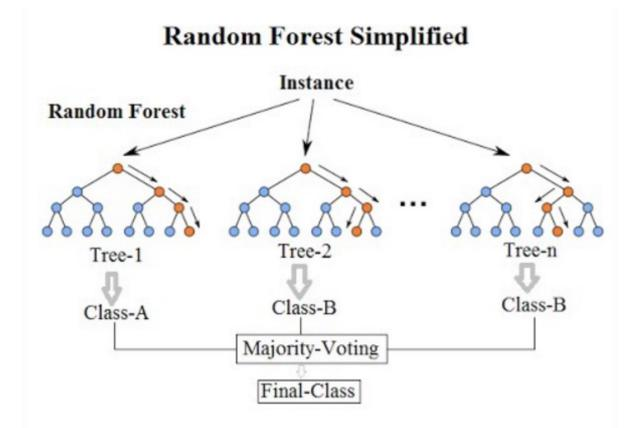




# **Random Forests**

#### **Random Forests**

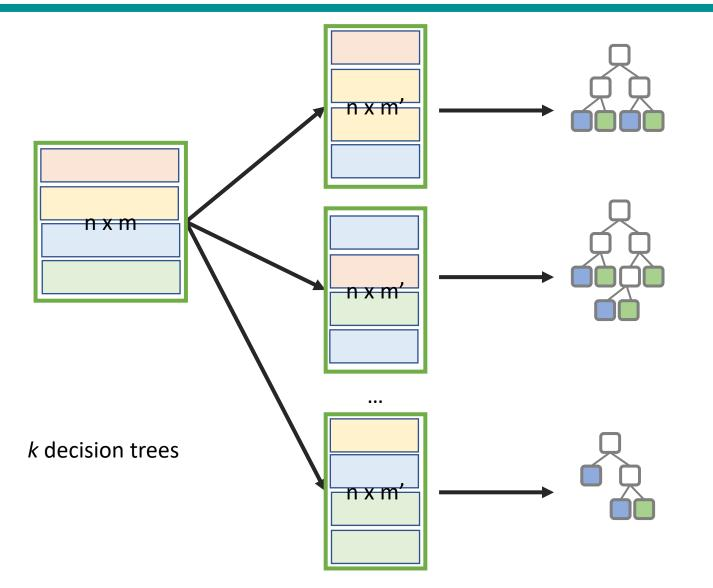
- Is a class of ensemble methods specifically designed for decision trees.
- It combines the predictions made by multiple decision trees and outputs the class that is the mode of the class's output by individual trees.



#### **Random Forest**

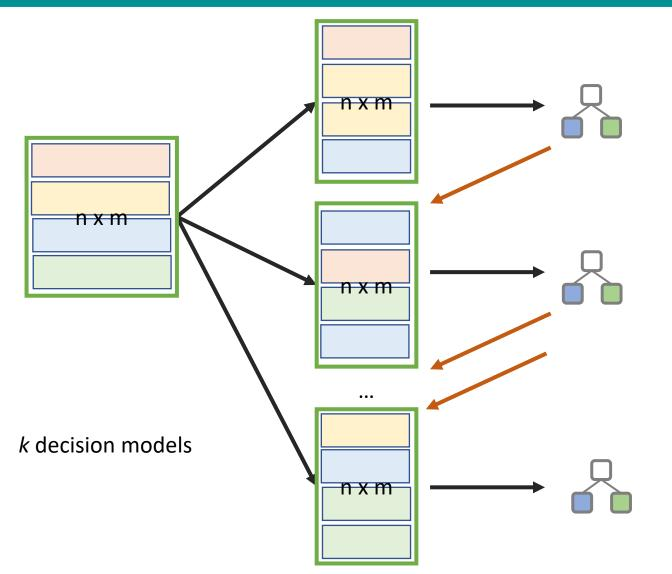
- Each decision tree is built on a **bootstrap sample** based on the values of an **independent** set of random vectors.
  - Unlike AdaBost (see next slides), the random vector are generated from a fixed probability distribution.
  - Bagging using decision trees is a special case of random forests where randomness is injected into the model-building process.
- Each decision tree is evaluated among *m* randomly chosen attributes from the M available attributes
  - m ~  $\sqrt{M}$  , or
  - m ~ log(*M*)

#### **Random Forest**



- It is one of the most accurate learning algorithms available. For many data sets, it produces a high accurate classifier.
- It runs efficiently on large databases.
- It can handle thousands of input variables without variable deletion.
- It gives estimates of what variables are important in the classification.
- It generates an internal unbiased estimate of the generalization error as the forest building progresses.

- An iterative procedure to adaptively change distribution of training data by focusing more on previously misclassified records.
- Initially, all the records are assigned equal weights.
- Unlike bagging, weights may change at the end of each boosting round.



- Records that are wrongly classified will have their weights increased.
- Records that are classified correctly will have their weights decreased.

Original Data	1	2	3	4	5	6	7	8	9	10
Boosting (Round 1)	7	3	2	8	7	9	4	10	6	3
Boosting (Round 2)	5	4	9	4	2	5	1	7	4	2
Boosting (Round 3)	4	4	8	10	4	5	4	6	3	4

• Example 4 is hard to classify

• Its weight is increased, therefore it is more likely to be chosen again in subsequent rounds

#### AdaBoost

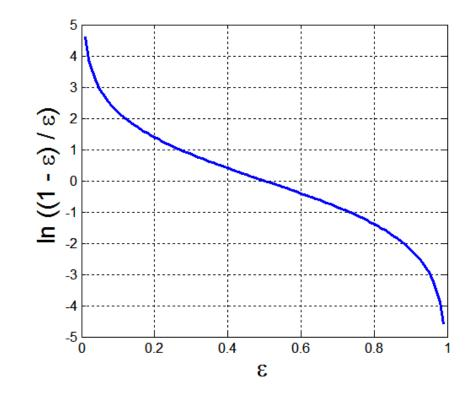
- Base classifiers: C<sub>1</sub>, C<sub>2</sub>, ..., C<sub>T</sub>
- Error rate:

$$\varepsilon_i = \frac{1}{N} \sum_{j=1}^N w_j \delta \left( C_i(x_j) \neq y_j \right)$$

• Importance of a classifier:

$$\alpha_i = \frac{1}{2} \ln \left( \frac{1 - \varepsilon_i}{\varepsilon_i} \right)$$

High positive importance when error is close to 0, High negative importance when error is close to 1



#### AdaBoost Algorithm

• Weight update:

Weight associated to x<sub>i</sub> during the j boosting round

$$w_i^{(j+1)} = \frac{w_i^{(j)}}{Z_j} \begin{cases} \exp^{-\alpha_j} & \text{if } C_j(x_i) = y_i \\ \exp^{\alpha_j} & \text{if } C_j(x_i) \neq y_i \end{cases}$$
  
where  $Z_j$  is the normalization factor

• If any intermediate round produces error rate higher than 50%, the weights are reverted back to 1/n and the resampling procedure is repeated

• Classification: 
$$C^*(x) = \arg \max_{y} \sum_{j=1}^{T} \alpha_j \delta(C_j(x) = y)$$

#### AdaBoost Algorithm

Algorithm 5.7 AdaBoost Algorithm

- 1:  $\mathbf{w} = \{w_j = 1/n \mid j = 1, 2, \cdots, n\}$ . {Initialize the weights for all n instances.}
- Let k be the number of boosting rounds.
- 3: for i = 1 to k do
- Create training set D<sub>i</sub> by sampling (with replacement) from D according to w.
- 5: Train a base classifier  $C_i$  on  $D_i$ .
- 6: Apply  $C_i$  to all instances in the original training set, D.
- 7:  $\epsilon_i = \frac{1}{n} \left[ \sum_j w_j \, \delta \left( C_i(x_j) \neq y_j \right) \right] \quad \{\text{Calculate the weighted error} \}$
- 8: if  $\epsilon_i > 0.5$  then
- 9: w = {w<sub>j</sub> = 1/n | j = 1, 2, · · · , n}. {Reset the weights for all n instances.}
  10: Go back to Step 4.

11: end if

12:  $\alpha_i = \frac{1}{2} \ln \frac{1-\epsilon_i}{\epsilon_i}$ . 13: Update the weight of each instance according to equation (5.88). 14: end for

15: 
$$C^*(\mathbf{x}) = \arg \max_y \sum_{j=1}^T \alpha_j \delta(C_j(\mathbf{x}) = y)).$$

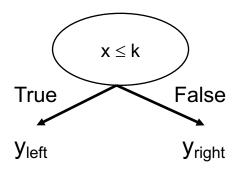
## AdaBoost Example

• Consider 1-dimensional data set:

#### **Original Data:**

x	0.1	0.2	0.3	0.4	0.5	0.6	0.7	0.8	0.9	1
У	1	1	1	-1	7	-1	-1	1	1	1

- Classifier is a decision stump
  - Decision rule:  $x \le k$  versus x > k
  - Split point *k* is chosen based on entropy



### AdaBoost Example

### • Training sets for the first 3 boosting rounds:

Boosting Round 1:

X	0.1	0.4	0.5	0.6	0.6	0.7	0.7	0.7	0.8	1
у	1	-1	-1	-1	-1	-1	-1	-1	1	1

#### Boosting Round 2:

X	0.1	0.1	0.2	0.2	0.2	0.2	0.3	0.3	0.3	0.3
У	1	1	1	1	1	1	1	1	1	1

Boosting Round 3:

	.9									
X	0.2	0.2	0.4	0.4	0.4	0.4	0.5	0.6	0.6	0.7
У	1	1	-1	-1	-1	-1	-1	-1	-1	-1

• Weights:

Round	x=0.1	x=0.2	x=0.3	x=0.4	x=0.5	x=0.6	x=0.7	x=0.8	x=0.9	x=1.0
1	0.1	0.1	0.1	0.1	0.1	0.1	0.1	0.1	0.1	0.1
2	0.311	0.311	0.311	0.01	0.01	0.01	0.01	0.01	0.01	0.01
3	0.029	0.029	0.029	0.228	0.228	0.228	0.228	0.009	0.009	0.009

### AdaBoost Example

• Summary:

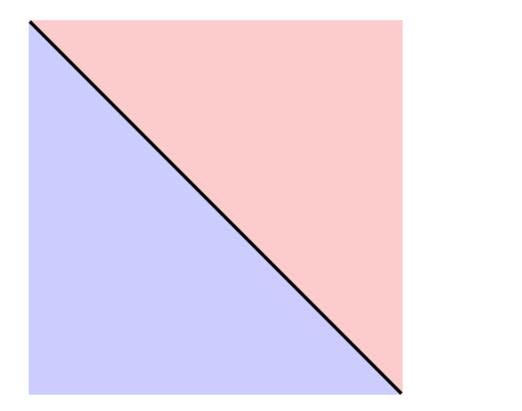
Round	Split Point	Left Class	<b>Right Class</b>	alpha
1	0.75	-1	1	1.738
2	0.05	1	1	2.7784
3	0.3	1	-1	4.1195

$$C^{*}(x) = \arg \max_{y} \sum_{j=1}^{T} \alpha_{j} \delta(C_{j}(x) = y)$$

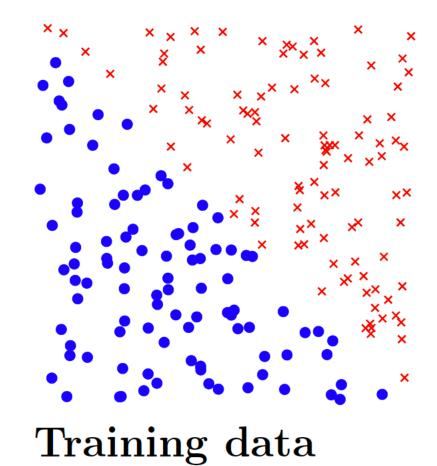
• Classification

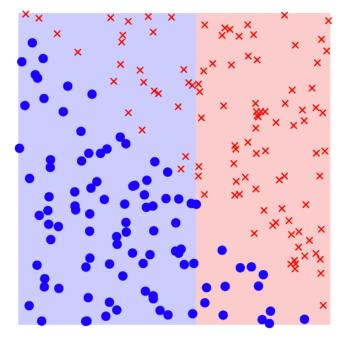
Round	x=0.1	x=0.2	x=0.3	x=0.4	x=0.5	x=0.6	x=0.7	x=0.8	x=0.9	x=1.0
1	-1	-1	-1	-1	-1	-1	-1	1	1	1
2	1	1	1	1	1	1	1	1	1	1
3	1	1	1	-1	-1	-1	-1	-1	-1	-1
Sum	5.16	5.16	5.16	-3.08	-3.08	-3.08	-3.08	0.397	0.397	0.397
Sign	1	1	1	-1	-1	-1	-1	1	1	1

Predicted Class

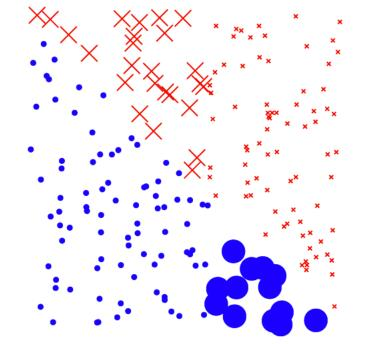


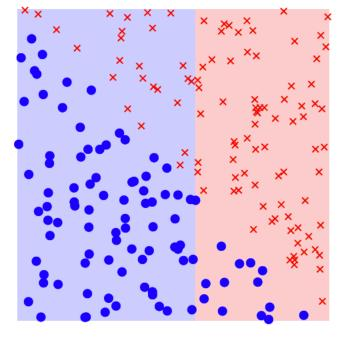
True decision boundary





### Round 1





Chosen weak classifier

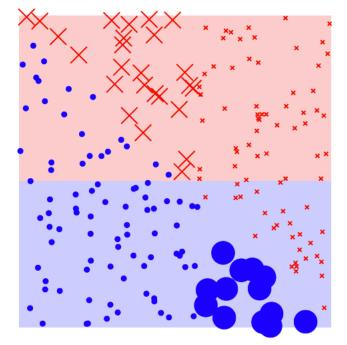
**Re-weight training points** 

Current strong classifier

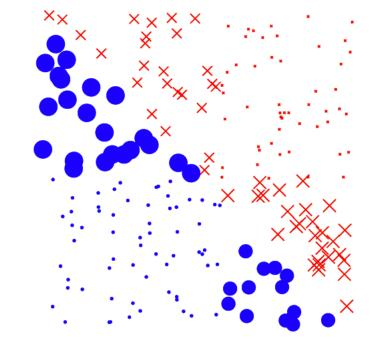
 $\epsilon_1 = 0.19, \ \alpha_1 = 1.45$ 

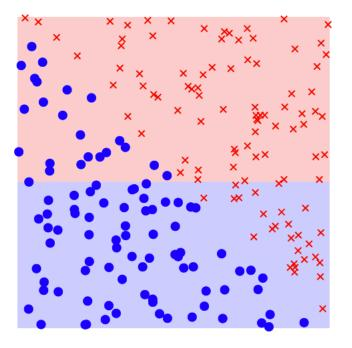


 $f_2(\mathbf{x})$ 



### Round 2





Chosen weak classifier

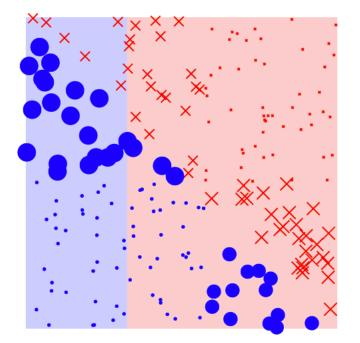
**Re-weight training points** 

Current strong classifier

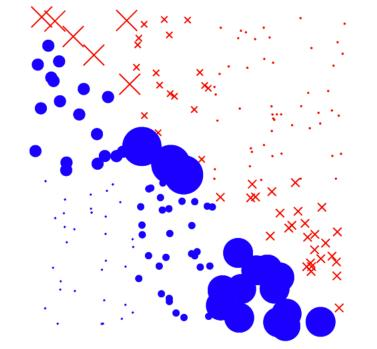
 $\epsilon_2 = 0.1512, \ \alpha_2 = 1.725$ 

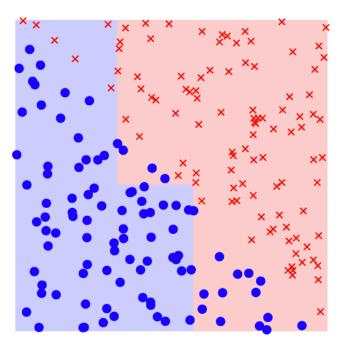
$$w_{i}^{(3)}$$
's





### Round 3





Chosen weak classifier

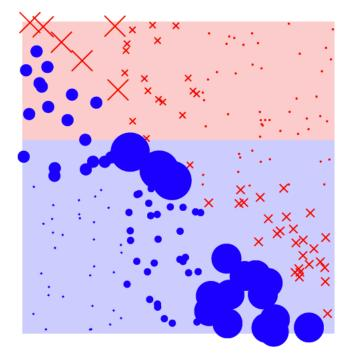
**Re-weight training points** 

#### Current strong classifier

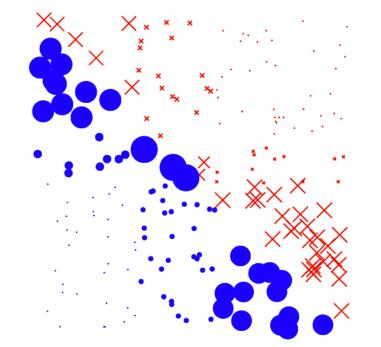
 $\epsilon_3 = 0.2324, \ \alpha_3 = 1.1946$ 

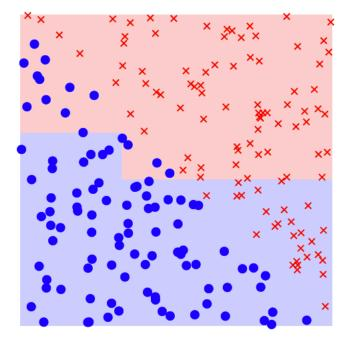


 $f_3(\mathbf{x})$ 



### Round 4





Chosen weak classifier

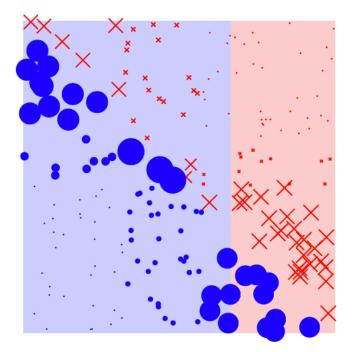
**Re-weight training points** 

 $w_{i}^{(5)}$ ,s

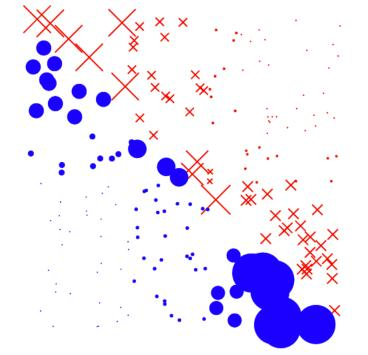
Current strong classifier

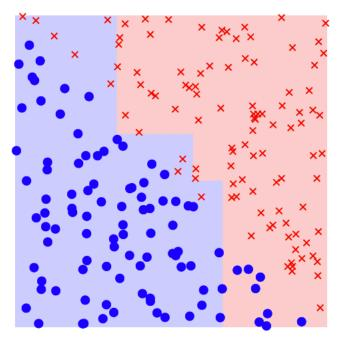
 $f_4(\mathbf{x})$ 

 $\epsilon_4 = 0.2714, \ \alpha_4 = 0.9874$ 



### Round 5





Chosen weak classifier

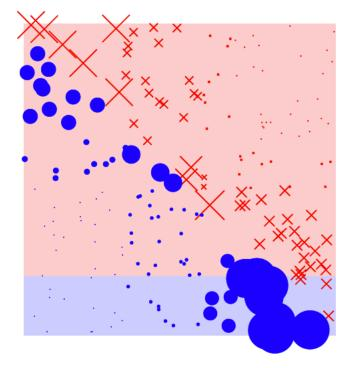
**Re-weight training points** 

#### Current strong classifier

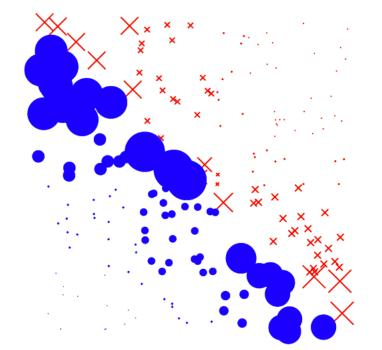
 $\epsilon_5 = 0.2616, \ \alpha_5 = 1.0375$ 

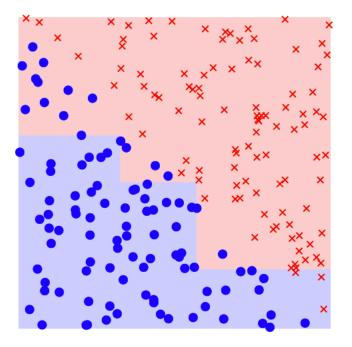
 $w_i^{(6)}$ 's

 $f_5(\mathbf{x})$ 



### Round 6





Chosen weak classifier

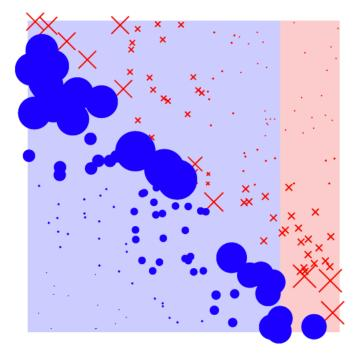
**Re-weight training points** 

#### Current strong classifier

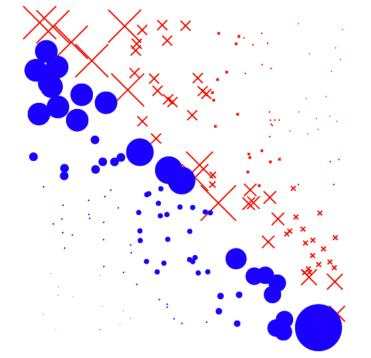
 $\epsilon_6 = 0.2262, \ \alpha_6 = 1.2298$ 

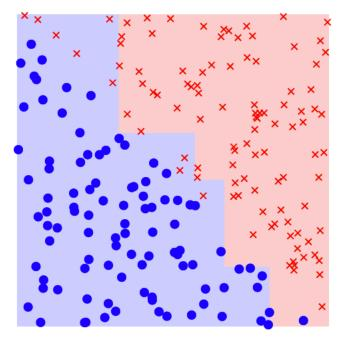
$$w_i^{(7)}$$
's

 $f_6(\mathbf{x})$ 



### Round 7





Chosen weak classifier

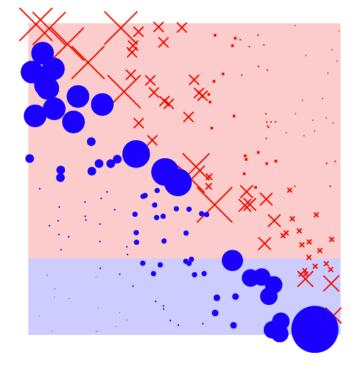
**Re-weight training points** 

#### Current strong classifier

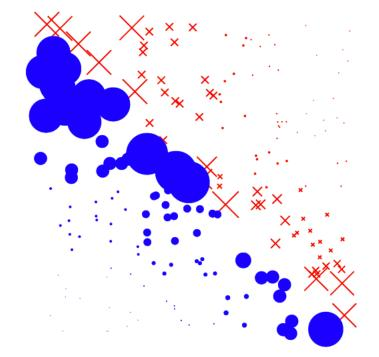
 $\epsilon_7 = 0.2680, \ \alpha_7 = 1.0049$ 

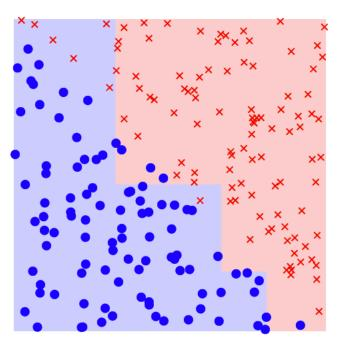


 $f_7(\mathbf{x})$ 



### Round 8





Chosen weak classifier

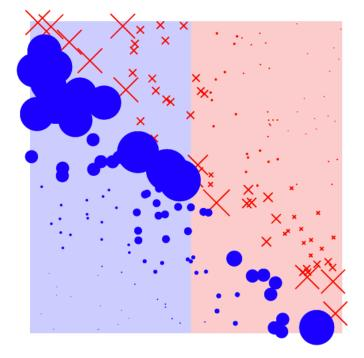
**Re-weight training points** 

#### Current strong classifier

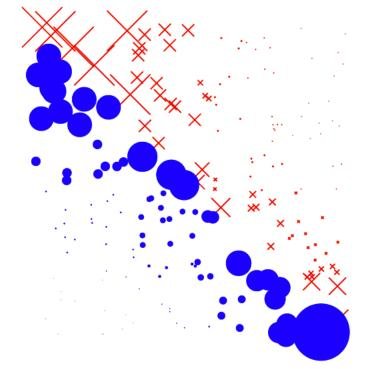
 $\epsilon_8 = 0.3282, \ \alpha_8 = 0.7165$ 

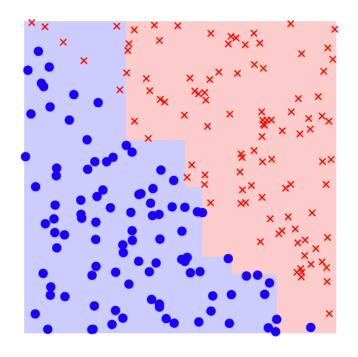
 $w_{i}^{(9)}$ ,s

 $f_8(\mathbf{x})$ 



### Round 9





Chosen weak classifier

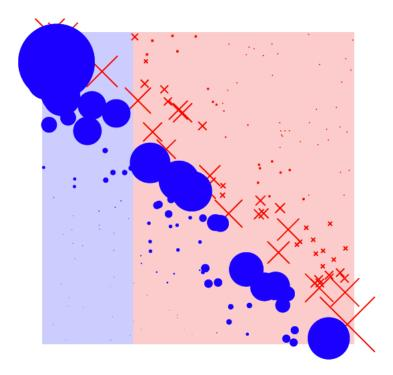
**Re-weight training points** 

#### Current strong classifier


$$\epsilon_9 = 0.3048, \ \alpha_9 = 0.8246$$

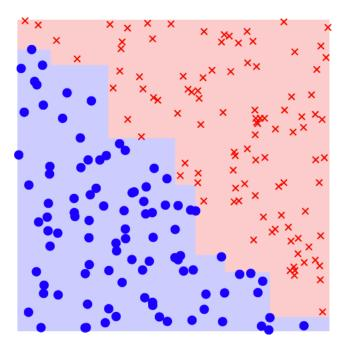
 $w_{i}^{(10)}$ 's

 $f_9(\mathbf{x})$ 



### Round 21





Chosen weak classifier

**Re-weight training points** 

#### Current strong classifier

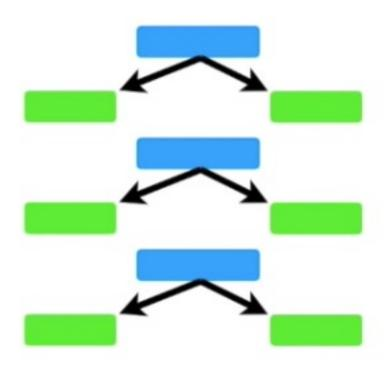
 $\epsilon_{21} = 0.3491$ ,  $\alpha_{21} = 0.6232$ 



 $f_{21}(\mathbf{x})$ 

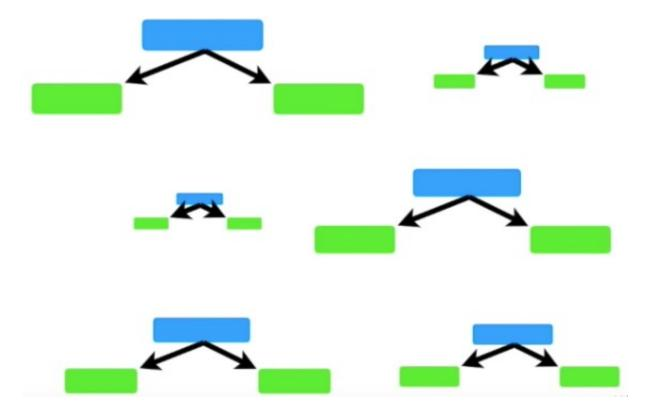
### AdaBoost - Reloaded

- AdaBoost uses **stumps**, i.e., decision tree with only one node and two leaves.
- Thus, it uses a forest of stumps.
- Stumps are not good at making accurate classifications.
- Stumps are weak learners.



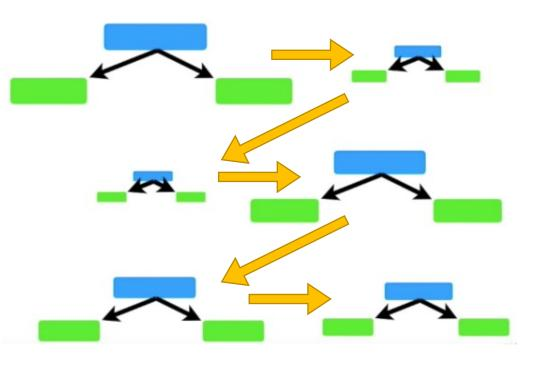
### AdaBoost - Reloaded

 In forest of stumps some stumps have more importance in the final classification.



## AdaBoost - Reloaded

- Each stump **is not** made independently from the others.
- The error that the first stump makes influences the second stump and so on and so forth.

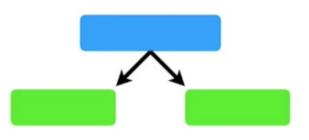


Chest Pain	Blocked Arteries	Patient Weight	Heart Disease	Sample Weight
Yes	Yes	205	Yes	1/8
No	Yes	180	Yes	1/8
Yes	No	210	Yes	1/8
Yes	Yes	167	Yes	1/8
No	Yes	156	No	1/8
No	Yes	125	No	1/8
Yes	No	168	No	1/8
Yes	Yes	172	No	1/8

 Initially all the records get the same weight: 1/number of samples.

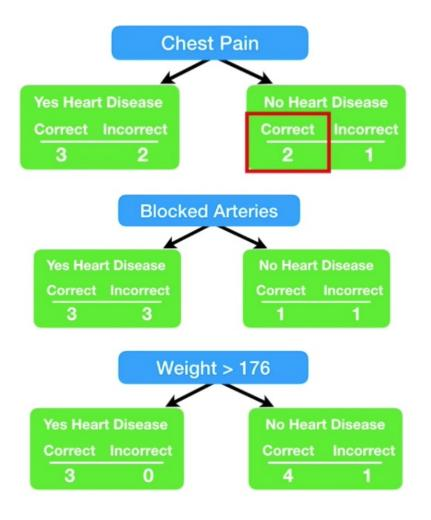
Chest Pain	Blocked Arteries	Patient Weight	Heart Disease	Sample Weight
Yes	Yes	205	Yes	1/8
No	Yes	180	Yes	1/8
Yes	No	210	Yes	1/8
Yes	Yes	167	Yes	1/8
No	Yes	156	No	1/8
No	Yes	125	No	1/8
Yes	No	168	No	1/8
Yes	Yes	172	No	1/8

• We search for the first stump of the forest.



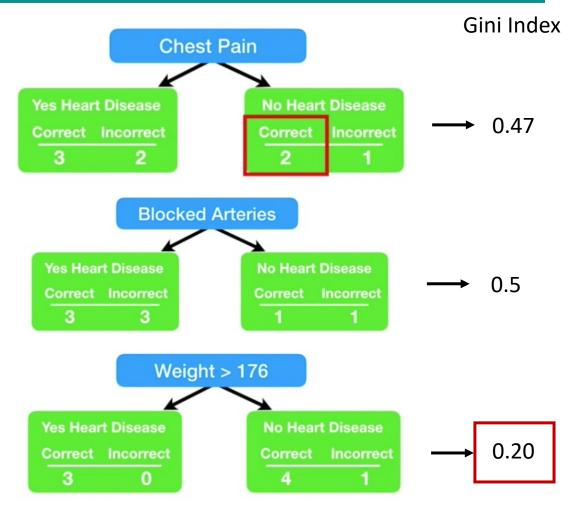
• All the weights are the same thus we can ignore them now.

Chest Pain	Blocked Arteries	Patient Weight	Heart Disease	Sample Weight
Yes	Yes	205	Yes	1/8
No	Yes	180	Yes	1/8
Yes	No	210	Yes	1/8
Yes	Yes	167	Yes	1/8
No	Yes	156	No	1/8
No	Yes	125	No	1/8
Yes	No	168	No	1/8
Yes	Yes	172	No	1/8



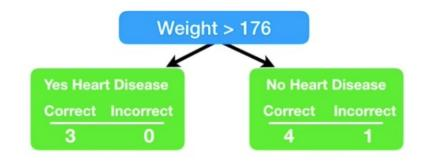
 $GINI(t) = 1 - \sum [p(j \mid t)]^2$ 

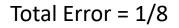
Chest Pain	Blocked Arteries	Patient Weight	Heart Disease	Sample Weight
Yes	Yes	205	Yes	1/8
No	Yes	180	Yes	1/8
Yes	No	210	Yes	1/8
Yes	Yes	167	Yes	1/8
No	Yes	156	No	1/8
No	Yes	125	No	1/8
Yes	No	168	No	1/8
Yes	Yes	172	No	1/8

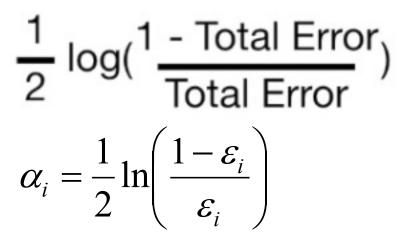


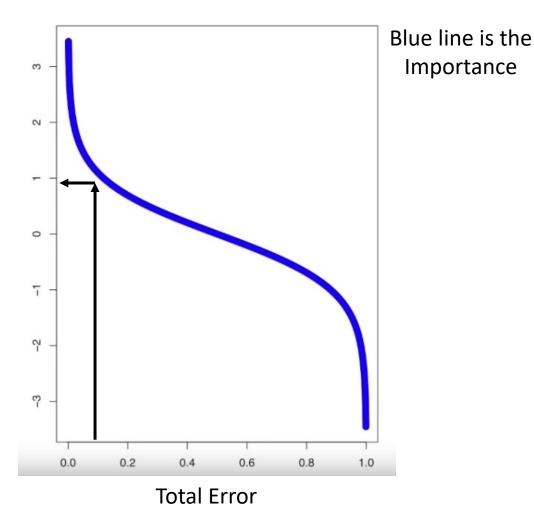
First Stump in the Forest

- Now we need to determine the importance of this stump in the final classification.
- We determine the importance based on how well it classified the samples in terms of *total error* in the following formula:
- The total error is always between 0 and 1.



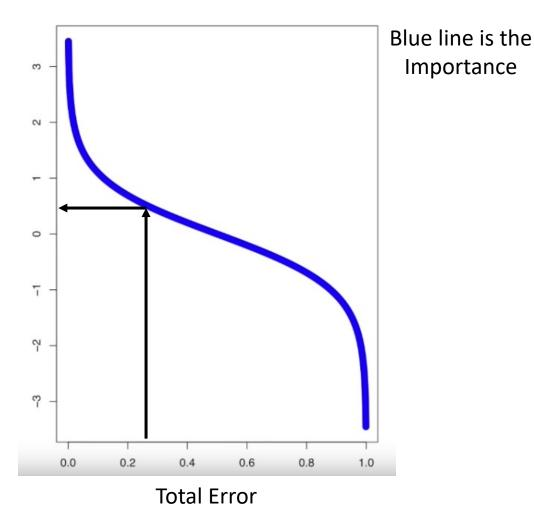






In our case the importance is 0.97 = 1/2 log(7)

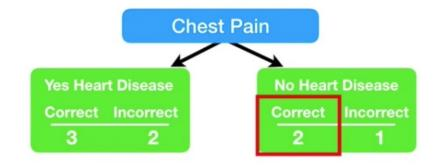




• If it had been Chest Pain

• Total error = 3/8

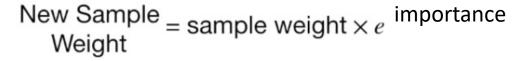
• Importance 1/2 log(7/3) = 0.42



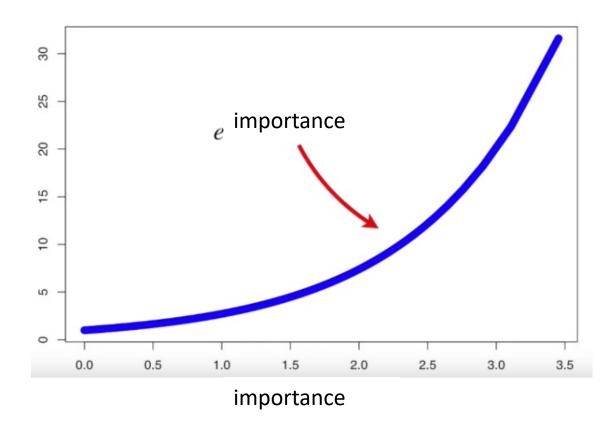
Chest Pain	Blocked Arteries	Patient Weight	Heart Disease	Sample Weight
Yes	Yes	205	Yes	1/8
No	Yes	180	Yes	1/8
Yes	No	210	Yes	1/8
Yes	Yes	167	Yes	1/8
No	Yes	156	No	1/8
No	Yes	125	No	1/8
Yes	No	168	No	1/8
Yes	Yes	172	No	1/8

• Update weights.

• We need to emphasize the usage of this sample in the next iteration by increasing its weight and decreasing the others.





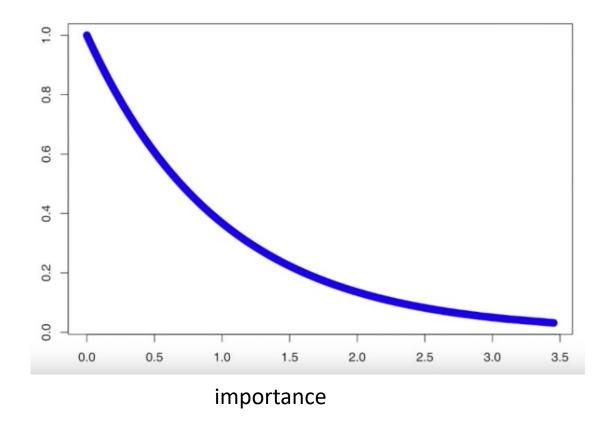


New Sample = sample weight  $\times e^{importance}$ 

 $= 1/8 e^{0.97} = 1/8 * 2.64 = 0.33 > 0.125 = 1/8$ 

$$w_i^{(j+1)} = \frac{w_i^{(j)}}{Z_j} \begin{cases} \exp^{-\alpha_j} & \text{if } C_j(x_i) = y_i \\ \exp^{\alpha_j} & \text{if } C_j(x_i) \neq y_i \end{cases}$$

where  $Z_i$  is the normalization factor



New Sample = sample weight  $\times e^{-importance}$ 

 $= 1/8 e^{-0.97} = 1/8 * 0.38 = 0.05 < 0.125 = 1/8$ 

$$w_i^{(j+1)} = \frac{w_i^{(j)}}{Z_j} \begin{cases} \exp^{-\alpha_j} & \text{if } C_j(x_i) = y_i \\ \exp^{\alpha_j} & \text{if } C_j(x_i) \neq y_i \end{cases}$$

where  $Z_{j}$  is the normalization factor

Chest Pain	Blocked Arteries	Patient Weight	Heart Disease	Sample Weight	New Weight	Norm. Weight
Yes	Yes	205	Yes	1/8	0.05	0.07
No	Yes	180	Yes	1/8	0.05	0.07
Yes	No	210	Yes	1/8	0.05	0.07
Yes	Yes	167	Yes	1/8	0.33	0.49
No	Yes	156	No	1/8	0.05	0.07
No	Yes	125	No	1/8	0.05	0.07
Yes	No	168	No	1/8	0.05	0.07
Yes	Yes	172	No	1/8	0.05	0.07

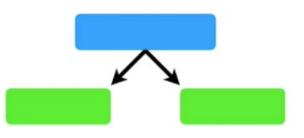
- Report the new weights.
- Normalize the new weights so that they sum up to 1.
- Replace the old ones.

$$w_i^{(j+1)} = \frac{w_i^{(j)}}{Z_j} \begin{cases} \exp^{-\alpha_j} & \text{if } C_j(x_i) = y_i \\ \exp^{\alpha_j} & \text{if } C_j(x_i) \neq y_i \end{cases}$$

where  $Z_i$  is the normalization factor

Chest Pain	Blocked Arteries	Patient Weight	Heart Disease	Sample Weight
Yes	Yes	205	Yes	0.07
No	Yes	180	Yes	0.07
Yes	No	210	Yes	0.07
Yes	Yes	167	Yes	0.49
No	Yes	156	No	0.07
No	Yes	125	No	0.07
Yes	No	168	No	0.07
Yes	Yes	172	No	0.07

 Now we can use the modified sample weight to make the second stump in the forest.




- In theory we could use weighted Gini Index to determine which variable should split the next stump.
- Alternatively, we can make a new training set that contains duplicate copies of the samples with the largest sample weights.

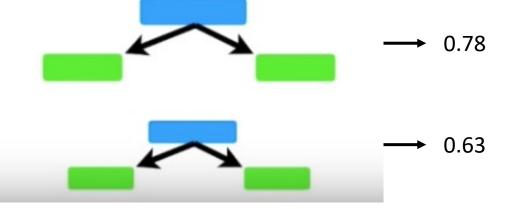
Chest Pain	Blocked Arteries	Patient Weight	Heart Disease	Sample Weight
Yes	Yes	205	Yes	0.07
No	Yes	180	Yes	0.07
Yes	No	210	Yes	0.07
Yes	Yes	167	Yes	0.49
No	Yes	156	No	0.07
No	Yes	125	No	0.07
Yes	No	168	No	0.07
Yes	Yes	172	No	0.07

	Chest Pain	Blocked Arteries	Patient Weight	Heart Disease
	No	Yes	156	No
	Yes	Yes	167	Yes
	No	Yes	125	No
	Yes	Yes	167	Yes
2	Yes	Yes	167	Yes
of at	Yes	Yes	172	No
	Yes	Yes	205	Yes
	Yes	Yes	167	Yes

Then we use the new collection of samples to repeat the process.




0.82 🔫



### References

• Ensemble Methods. Chapter 5.6. Introduction to Data Mining.



# Exercises - Ensemble

### Exercise Ensemble

- We have 3 independent models for the same data, with poor performances
  - Error1 = 45%
  - Error2 = 40%
  - Error3 = 35%
- Is it better to use Model3 alone or to make bagging with all the three models?

## **Exercise Ensemble - Solution**

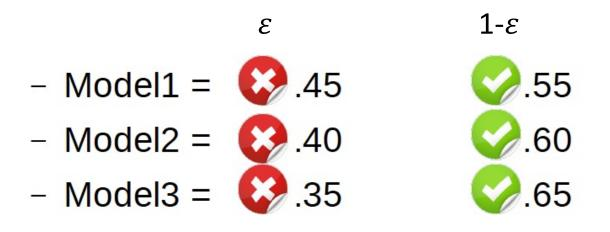
- TODO: compute the probability of error of the ensemble
- Standard formula (case for 25 models):

$$\sum_{i=13}^{25} \binom{25}{i} \varepsilon^{i} (1-\varepsilon)^{25-i}$$

- Implicitly enumerates all cases with more errors than correct answers (i >= 13 errors against 25-i <=12 correct ones)
  - However, it works only when all models have the same error  $\boldsymbol{\epsilon}$
- Here we have to explicitly enumerate all cases

## **Exercise Ensemble - Solution**

Probability of success and failure is of each:



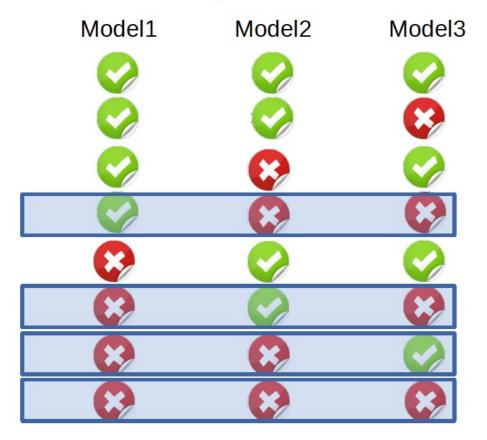
# **Exercise Ensemble - Solution**

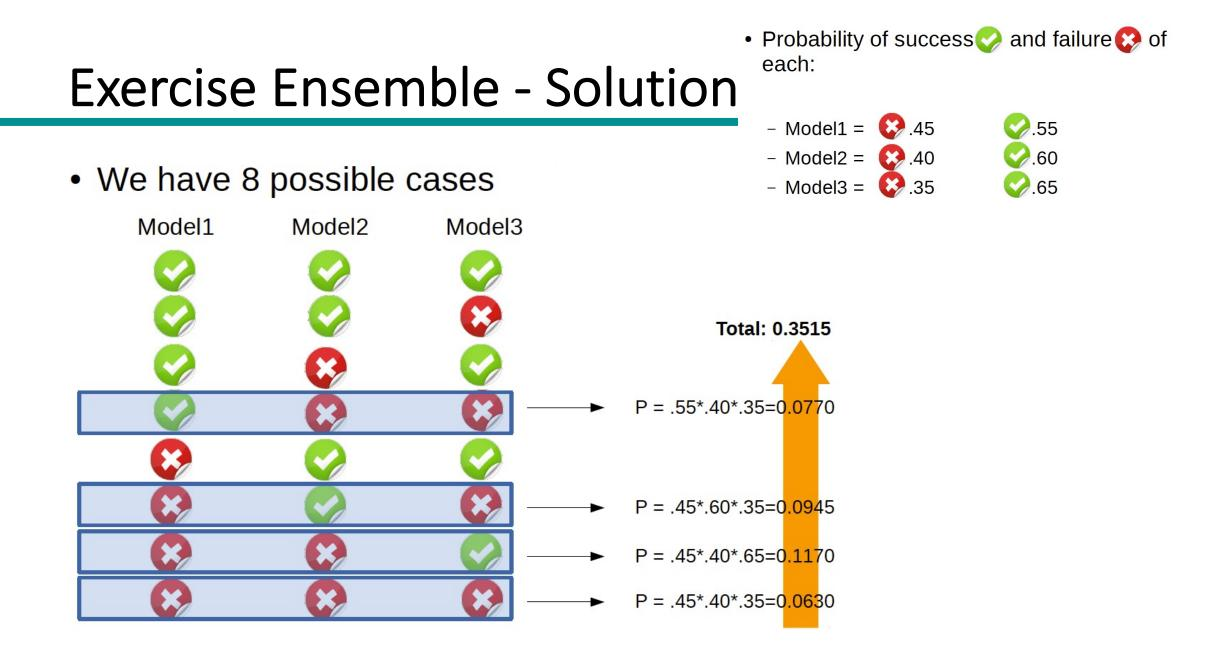
• We have 8 possible cases



# **Exercise Ensemble - Solution**

• We have 8 possible cases





# **Exercise Ensemble - Solution**

- Outcome:
  - The "expert" model (Model3) has 35% of error
  - The bagging model has 35.15% of error
  - In this specific case Bagging is not better than the "expert" alone...

state	travel	sex	class	weight	new weight	norm weight
Italy	Yes	F	Y	1/7		
Germ	Yes	М	Y	1/7		
Italy	No	М	Ν	1/7		
Italy	No	F	Y	1/7		
France	Yes	М	Y	1/7		
Germ	No	F	Ν	1/7		
France	Yes	М	Ν	1/7		

- 1. Find the best split for AdaBoost
- Which is the value of the importance (alpha) for the best split?
- 3. Which are the values of the new weights?
- 4. Which are the values of the new weights normalized?
- 5. Provide a correct training for the next iteration based on the new weights.

state	travel	sex	class	weight	new weight	norm weight
Italy	Yes	F	Y	1/7		
Germ	Yes	М	Y	1/7		
Italy	No	М	Ν	1/7		
Italy	No	F	Y	1/7		
France	Yes	М	Y	1/7		
Germ	No	F	N	1/7		
France	Yes	М	Ν	1/7		

<u>State</u>	Y	Ν
Italy	2/3	1/3
France	1/2	1/2
Germ	1/2	1/2

state	travel	sex	class	weight	new weight	norm weight
Italy	Yes	F	Y	1/7		
Germ	Yes	М	Y	1/7		
Italy	No	М	Ν	1/7		
Italy	No	F	Y	1/7		
France	Yes	М	Y	1/7		
Germ	No	F	Ν	1/7		
France	Yes	М	Ν	1/7		

Y	Ν
<u>2/3</u>	1/3
<u>1/2</u>	1/2
<u>1/2</u>	1/2
in = 3/7	*1/3 + 2/7*1/2 + 2/7*1/2 = 3/7
	<u>1/2</u> 1/2

state	travel	sex	class	weight	new weight	norm weight
Italy	Yes	F	Y	1/7		
Germ	Yes	М	Y	1/7		
Italy	No	М	Ν	1/7		
Italy	No	F	Y	1/7		
France	Yes	М	Y	1/7		
Germ	No	F	Ν	1/7		
France	Yes	М	Ν	1/7		

<u>State</u>	Y	Ν
Italy	<u>2/3</u>	1/3
France	<u>1/2</u>	1/2
Germ	<u>1/2</u>	1/2
Delta Ga	in = 3/7	*1/3 + 2/7*1/2 + 2/7*1/2 = 3/7

Travel	Y	Ν		
Yes	<u>3/4</u>	1/4		
No	1/3	<u>2/3</u>		
Delta Gain = 4/7*1/4 + 3/7*1/3 = 2/7				

state	travel	sex	class	weight	new weight	norm weight
Italy	Yes	F	Y	1/7		
Germ	Yes	М	Y	1/7		
Italy	No	М	Ν	1/7		
Italy	No	F	Y	1/7		
France	Yes	Μ	Y	1/7		
Germ	No	F	Ν	1/7		
France	Yes	М	Ν	1/7		

Gain Function = Misclassification Error

<u>State</u>	Y	Ν
Italy	<u>2/3</u>	1/3
France	<u>1/2</u>	1/2
Germ	<u>1/2</u>	1/2
Delta Ga	in = 3/7	*1/3 + 2/7*1/2 + 2/7*1/2 = 3/7

. .

<u>----</u>

<u>Travel</u>	Y	Ν
Yes	<u>3/4</u>	1/4
No	1/3	<u>2/3</u>
Delta Gai	n = 4/7*1/	/4 + 3/7*1/3 = 2/7

<u>Sex</u>	Y	Ν		
Μ	<u>2/4</u>	2/4		
F	<u>2/3</u>	1/3		
Delta Gain = 4/7*2/4 + 3/7*1/3 = 3/7				

state	travel	sex	class	weight	new weight	norm weight
Italy	Yes	F	Y	1/7		
Germ	Yes	М	Y	1/7		
Italy	No	Μ	Ν	1/7		
Italy	No	F	Y	1/7		
France	Yes	Μ	Y	1/7		
Germ	No	F	Ν	1/7		
France	Yes	М	Ν	1/7		

Gain Function = Misclassification Error

Italy     2/3     1/3       France     1/2     1/2       Germ     1/2     1/2	
Germ 1/2 1/2	
Delta Gain = 3/7*1/3 + 2/7*1/2 + 2/7*1/2 = 3/	′7

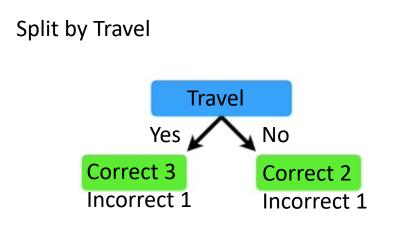
. .

<u>----</u>

Travel	Y	Ν
Yes	<u>3/4</u>	1/4
No	1/3	<u>2/3</u>
Delta Ga	in = 4/	7*1/4 + 3/7*1/3 = <u>2/7</u>

<u>Sex</u>	Y	Ν				
Μ	<u>2/4</u>	2/4				
F	<u>2/3</u>	1/3				
Delta Gain = 4/7*2/4 + 3/7*1/3 = 3/7						

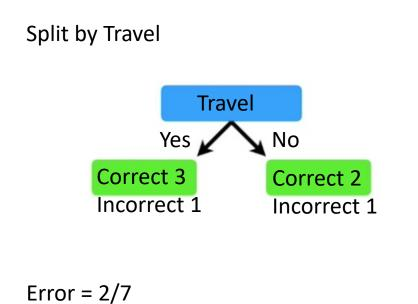
state	travel	sex	class	weight	new weight	norm weight
Italy	Yes	F	Y	1/7		
Germ	Yes	М	Y	1/7		
Italy	No	Μ	Ν	1/7		
Italy	No	F	Y	1/7		
France	Yes	М	Y	1/7		
Germ	No	F	Ν	1/7		
France	Yes	М	Ν	1/7		



Error = 2/7

state	travel	sex	class	weight	new weight	norm weight
Italy	Yes	F	Y	1/7		
Germ	Yes	Μ	Y	1/7		
Italy	No	Μ	Ν	1/7		
Italy	No	F	Y	1/7		
France	Yes	М	Y	1/7		
Germ	No	F	Ν	1/7		
France	Yes	М	Ν	1/7		

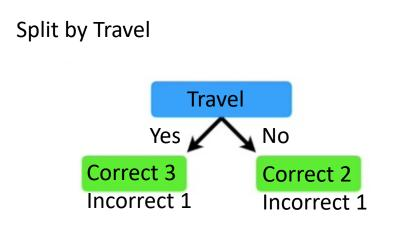
Gain Function = Misclassification Error



Alpha =  $1/2 * \ln((1-2/7)/(2/7)) = 1/2 \ln(5/2) = 0.458$ 

state	travel	sex	class	weight	new weight	norm weight
Italy	Yes	F	Y	1/7	0.63	
Germ	Yes	М	Y	1/7	0.63	
Italy	No	М	Ν	1/7	0.63	
Italy	No	F	Y	1/7	1.58	
France	Yes	М	Y	1/7	0.63	
Germ	No	F	Ν	1/7	0.63	
France	Yes	М	Ν	1/7	1.58	

Gain Function = Misclassification Error



Error = 2/7

Alpha =  $1/2 * \ln((1-2/7)/(2/7)) = 1/2 \ln(5/2) = 0.458$ 

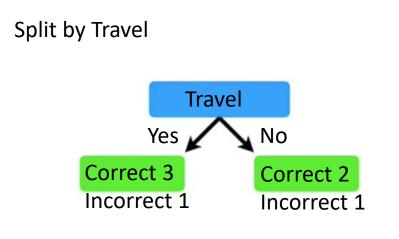
 $1/7 * e^{0.458} = 1.58$  misclassified

 $1/7 * e^{-0.458} = 0.63$  correctly classified

state	travel	sex	class	weight	new weight	norm weight
Italy	Yes	F	Y	1/7	0.09	
Germ	Yes	М	Y	1/7	0.09	
Italy	No	М	Ν	1/7	0.09	
Italy	No	F	Y	1/7	0.23	
France	Yes	М	Y	1/7	0.09	
Germ	No	F	Ν	1/7	0.09	
France	Yes	М	Ν	1/7	0.23	

Z = 0.91

#### Gain Function = Misclassification Error



Error = 2/7

Alpha =  $1/2 * \ln((1-2/7)/(2/7)) = 1/2 \ln(5/2) = 0.458$ 

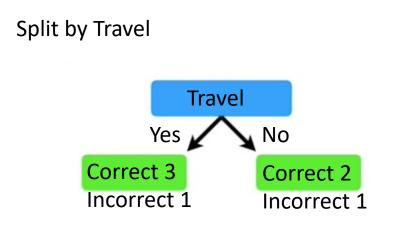
 $1/7 * e^{0.458} = 0.23$  misclassified

 $1/7 * e^{-0.458} = 0.09$  correctly classified

state	travel	sex	class	weight	new weight	norm weight
Italy	Yes	F	Y	1/7	0.09	0.09
Germ	Yes	М	Y	1/7	0.09	0.09
Italy	No	М	Ν	1/7	0.09	0.09
Italy	No	F	Y	1/7	0.23	0.25
France	Yes	М	Y	1/7	0.09	0.09
Germ	No	F	Ν	1/7	0.09	0.09
France	Yes	М	Ν	1/7	0.23	0.25
				_	0.04	

Z = 0.91

#### Gain Function = Misclassification Error



Error = 2/7

Alpha =  $1/2 * \ln((1-2/7)/(2/7)) = 1/2 \ln(5/2) = 0.458$ 

 $1/7 * e^{0.458} = 0.23$  misclassified

 $1/7 * e^{-0.458} = 0.09$  correctly classified

state	travel	sex	class	weight
Italy	Yes	F	Y	0.09
Germ	Yes	М	Y	0.09
Italy	No	М	Ν	0.09
Italy	No	F	Y	0.25
France	Yes	М	Y	0.09
Germ	No	F	Ν	0.09
France	Yes	М	Ν	0.25

## Exercise AdaBoost - Classify

state	travel	sex	class
Italy	Yes	F	
Germ	Yes	М	
France	No	М	

If travel = Yes then Y else N	-	alpha = 0.46
If sex = F then Y else N	-	alpha = 0.53
If state = Germ then Y else N	-	alpha = 0.32

## Exercise AdaBoost - Classify

state	travel	sex	class
Italy	Yes	F	Y
Germ	Yes	М	Y
France	No	М	Ν

1. ľ	N 0.32	Y 0.46 Y 0.53	-> Y
2. 1	N 0.53	Y 0.32 + Y 0.46	-> Y
3. ľ	N 0.32 + N 0.46 + N 0.53		-> N

If travel = Yes then Y else N	-	alpha = 0.46
If sex = F then Y else N	-	alpha = 0.53
If state = Germ then Y else N	-	alpha = 0.32